



408-4096 | Loctite



Voir le produit : <u>https://www.domomat.com/66853-liquide-de-freinage-pour-filetage-loctite-243-flacon-250-ml-loctite-loctite-243.html</u>

Le produit Liquide de freinage pour filetage Loctite 243 - Flacon - 250 ml est en vente chez Domomat !





LOCTITE[®] 243™

(TDS for new formulation of Loctite[®] 243™) August 2016

PRODUCT DESCRIPTION

 $LOCTITE^{$ [®] 243^m provides the following product characteristics:

Technology	Acrylic
Chemical Type	Dimethacrylate ester
Appearance (uncured)	Blue liquid ^{LMS}
Fluorescence	Positive under UV light ^{LMS}
Components	One component -
	requires no mixing
Viscosity	Medium, thixotropic
Cure	Anaerobic
Secondary Cure	Activator
Application	Threadlocking
Strength	Medium

This Technical Data Sheet is valid for LOCTITE[®] 243[™] manufactured from the dates outlined in the "Manufacturing Date Reference" section

LOCTITE[®] 243[™] is designed for the locking and sealing of threaded fasteners which require normal disassembly with standard hand toolsThe product cures when confined in the absence of air between close fitting metal surfaces and prevents loosening and leakage from shock and vibrationThe thixotropic nature of LOCTITE[®] 243[™] reduces the migration of liquid product after application to the substrateLOCTITE[®] 243[™] provides robust curing performance. It not only works on active metals (e.g. brass, copper) but also on passive substrates such as stainless steel and plated surfacesThe product offers high temperature performance and oil tolerance. It tolerates minor surface contaminations from various oils, such as cutting, lubrication, anti-corrosion and protection fluids

NSF International

Registered to NSF Category P1 for use as a sealant where there is no possibility of food contact in and around food processing areas. **Note:** This is a regional approval. Please contact your local Technical Service Center for more information and clarification.

NSF International

Certified to ANSI/NSF Standard 61 for use in commercial and residential potable water systems not exceeding 82° C. **Note:** This is a regional approval. Please contact your local Technical Service Center for more information and clarification.

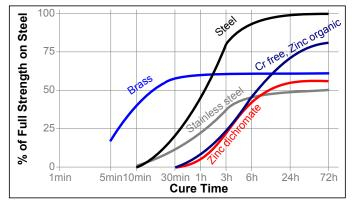
TYPICAL PROPERTIES OF UNCURED MATERIAL

Specific Gravity @ 25 °C	1.08			
Flash Point - See SDS				
Viscosity, Brookfield - RVT, 25 °C, mPa·s (cP):				
Spindle 3, speed 20 rpm	1,300 to 3,000 ^{LMS}			
Viscosity, Cone & Plate, 25 °C, mPa·s (cP):				
Cone 35/2°Ti @ shear rate 129 s	¹ 350			

TYPICAL CURING PERFORMANCE

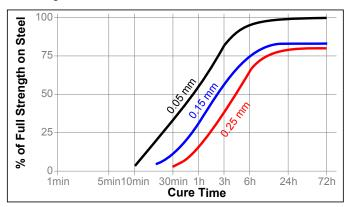
Cure Speed vs. Substrate

The rate of cure will depend on the substrate used. The graph below shows the breakaway strength developed with time on M10 steel nuts and bolts compared to different materials and tested according to ISO 10964.



Cure Speed vs. Bond Gap

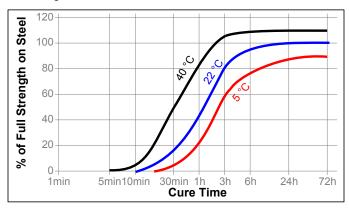
The rate of cure will depend on the bondline gap.Gaps in threaded fasteners depends on thread type, quality and size The following graph shows shear strength developed with time on steel pins and collars at different controlled gaps and tested according to ISO 10123





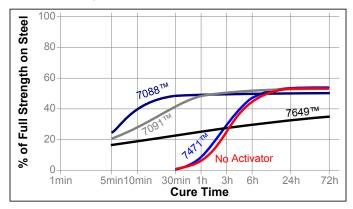
Cure Speed vs. Temperature

The rate of cure will depend on the temperatureThe graph below shows the breakaway strength developed with time at different temperatures on M10 steel nuts and bolts and tested according to ISO 10964



Cure Speed vs. Activator

Where cure speed is unacceptably long, or large gaps are present, applying activator to the surface will improve cure speedThe graph below shows the breakaway strength developed with time on M10 zinc dichromate steel nuts and bolts using Activator 7471TM, 7649TM, 7088TM and 7091TM and tested according to ISO 10964



TYPICAL PERFORMANCE OF CURED MATERIAL Adhesive Properties

Cured for 24 hours @ 22 °C

Breakaway Torque, ISO 10964, Unseated:

	uicu.	
M10 black oxide bolts and mild	N∙m	26
steel nuts	(lb.in.)	(230)
M6 black oxide bolts and	N∙m	3
steel nuts	(lb.in.)	(26)
M16 black oxide steel bolts and	N∙m	44
mild steel nuts	(lb.in.)	(390)
3/8 x 16 steel nuts and bolts	N∙m	12
	(lb.in.)	(106)

Prevail Torque @ 180°, ISO 10964, Unseated:				
M10 black oxide bolts and mild	N·m	5		
steel nuts	(lb.in.)	. ,		
M6 black oxide bolts and steel nuts	N∙m	1		
	(lb.in.)	(8)		
M16 black oxide steel bolts and	N∙m	13		
mild steel nuts	(lb.in.)	(115)		
3/8 x 16 steel nuts and bolts	N∙m	3		
	(lb.in.)	(26)		
Breakloose Torque, ISO 10964, Pre-torqu	ued to 5 N	l·m:		
M10 black oxide bolts and mild	N∙m	24		
steel nuts	(lb.in.)	(210)		
3/8 x 16 steel nuts and bolts	N⋅m	15		
	(lb.in.)			
	(10.111.)	(100)		
Prevail Torque @ 180°, ISO 10964, Pre-t	orqued to) 5 N·m:		
M10 black oxide bolts and mild	N∙m	4		
steel nuts	(lb.in.)	(35)		
3/8 x 16 steel nuts and bolts	N∙m	3.5		
	(lb.in.)	(30)		
	· ,	()		
Compressive Shear Strength, ISO 10123	:			
Steel pins and collars	N/mm ²	≥7.6 ^{LMS}		
-	(psi)	(≥1,100)		

Cured for 1 week @ 22 °C

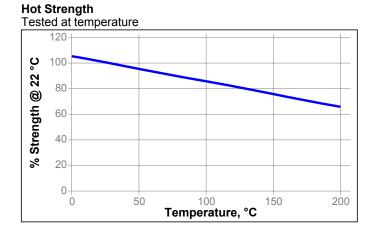
Breakloose Torque, ISO 10964, Pre-torqued to 5 N·m:

M10 zinc phosphate nuts and bolts	N∙m	26
	(lb.in.)	(230)
M10 stainless steel nuts and bolts	N∙m	17
	(lb.in.)	(150)

TYPICAL ENVIRONMENTAL RESISTANCE

Cured for 1 week @ 22 °C

Breakloose Torque, ISO 10964, Pre-torqued to 5 N·m: M10 zinc phosphate steel nuts and bolts



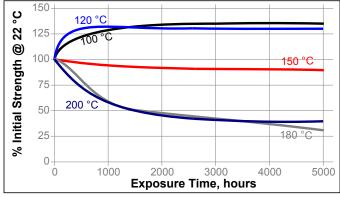
Henkel Europe +49.89.320800.1800

Cold Strength

This product has been tested to -75°C (-100 F). This product may work below this temperature, but has not been tested.

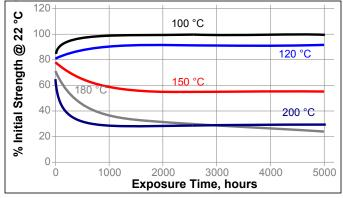
Heat Aging

Aged at temperature indicated and tested @ 22 °C



Heat Aging/Hot Strength

Aged under conditions indicated and tested at temperature



Chemical/Solvent Resistance

Aged under conditions indicated and tested @ 22 °C.

		% c	of initial strem	ngth
Environment	°C	500 h	1000 h	5000 h
Motor oil	125	110	115	115
Unleaded gasoline	22	100	95	100
Brake fluid	22	105	110	125
Water/glycol 50/50	87	120	125	130
Acetone	22	85	85	80
Ethanol	22	95	90	90
E85 Ethanol fuel	22	95	100	95
B100 Bio-Diesel	22	110	110	125
DEF (AdBlue [®])	22	61	59	70

Breakloose Torque, ISO 10964, Pre-torqued to 5 N·m: M10 Stainless steel nuts and bolts

		% of initial strength		
Environment	°C	500 h	1000 h	5000 h
Sodium Hydroxide, 20%	22	105	105	95
Phosphoric Acid, 10%	22	110	105	110

GENERAL INFORMATION

This product is not recommended for use in pure oxygen and/or oxygen rich systems and should not be selected as a sealant for chlorine or other strong oxidizing materials.

For safe handling information on this product, consult the Safety Data Sheet (SDS).

Where aqueous washing systems are used to clean the surfaces before bonding, it is important to check for compatibility of the washing solution with the adhesive. In some cases these aqueous washes can affect the cure and performance of the adhesive.

This product is not normally recommended for use on plastics (particularly thermoplastic materials where stress cracking of the plastic could result). Users are recommended to confirm compatibility of the product with such substrates.

Directions for use:

For Assembly

- 1. For best results, clean all surfaces (external and internal) with a LOCTITE[®] cleaning solvent and allow to dry
- 2. If the cure speed is too slow, use appropriate activator, Please see the Cure Speed vs. Activator graph for reference. Allow the activator to dry when needed
- 3. Shake the product thoroughly before use
- 4. To prevent the product from clogging in the nozzle, do not allow the tip to touch metal surfaces during application
- 5. For Thru Holes, apply several drops of the product onto the bolt at the nut engagement area
- 6. For Blind Holes, apply several drops of the product to the lower third of the internal threads in the blind hole, or the bottom of the blind hole
- 7. For Sealing Applications, apply a 360° bead of product to the leading threads of the male fitting, leaving the first thread free. Force the material into the threads to thouroughly fill the voids. For bigger threads and voids, adjust product amount accordingly and apply a 360° bead of product on the female threads also
- 8. Assemble and tighten as required

For Disassembly

- 1. Remove with standard hand tools
- 2. In rare instances where hand tools do not work because of excessive engagement length, apply localized heat to nut or bolt to approximately 250 °C. Disassemble while hot
- 3. Apply localized heat to the assembly to approximately 250 °C. Disassemble while hot

For Cleanup

 Cured product can be removed with a combination of soaking in a LOCTITE[®] solvent and mechanical abrasion such as a wire brush

Loctite Material Specification

LMS dated June 29, 2009. Test reports for each batch are available for the indicated properties. LMS test reports include selected QC test parameters considered appropriate to specifications for customer use. Additionally, comprehensive controls are in place to assure product quality and consistency. Special customer specification requirements may be coordinated through Henkel Quality.

Storage

Store product in the unopened container in a dry location. Storage information may be indicated on the product container labeling.

Optimal Storage: 8 °C to 21 °C. Storage below 8 °C or greater than 28 °C can adversely affect product properties Material removed from containers may be contaminated during use. Do not return product to the original container. Henkel Corporation cannot assume responsibility for product which has been contaminated or stored under conditions other than those previously indicated. If additional information is required, please contact your local Technical Service Center or Customer Service Representative.

Conversions

 $(^{\circ}C x 1.8) + 32 = ^{\circ}F$ kV/mm x 25.4 = V/mil mm / 25.4 = inches μ m / 25.4 = mil N x 0.225 = lb N/mm x 5.71 = lb/in N/mm² x 145 = psi MPa x 145 = psi N·m x 8.851 = lb·in N·m x 0.738 = lb·ft N·mm x 0.142 = oz·in mPa·s = cP

Manufacturing Date Reference

This Technical Data Sheet is valid for LOCTITE[®] 243[™] manufactured from the dates below:

Made in:	First manufacturing date:
EU	July 2013
Brazil	July 2010
China	August 2009
India	August 2009
U.S.A.	December 2009

The manufacturing date can be determined from the batch code on the pack. For assistance please contact your local Technical Service Center or Customer Service Representative.

Note:

The information provided in this Technical Data Sheet (TDS) including the recommendations for use and application of the product are based on our knowledge and experience of the product as at the date of this TDS. The product can have a variety of different applications as well as differing application and working conditions in your environment that are beyond our control. Henkel is, therefore, not liable for the suitability of our product for the production processes and conditions in respect of which you use them, as well as the intended applications and results. We strongly recommend that you carry out your own prior trials to confirm such suitability of our product.

Any liability in respect of the information in the Technical Data Sheet or any other written or oral recommendation(s) regarding the concerned product is excluded, except if otherwise explicitly agreed and except in relation to death or personal injury caused by our negligence and any liability under any applicable mandatory product liability law.

In case products are delivered by Henkel Belgium NV, Henkel Electronic Materials NV, Henkel Nederland BV, Henkel Technologies France SAS and Henkel France SA please additionally note the following:

In case Henkel would be nevertheless held liable, on whatever legal ground, Henkel's liability will in no event exceed the amount of the concerned delivery.

In case products are delivered by Henkel Colombiana, S.A.S. the following disclaimer is applicable:

The information provided in this Technical Data Sheet (TDS) including the recommendations for use and application of the product are based on our knowledge and experience of the product as at the date of this TDS. Henkel is, therefore, not liable for the suitability of our product for the production processes and conditions in respect of which you use them, as well as the intended applications and results. We strongly recommend that you carry out your own prior trials to confirm such suitability of our product.

Any liability in respect of the information in the Technical Data Sheet or any other written or oral recommendation(s) regarding the concerned product is excluded, except if otherwise explicitly agreed and except in relation to death or personal injury caused by our negligence and any liability under any applicable mandatory product liability law.

In case products are delivered by Henkel Corporation, Resin Technology Group, Inc., or Henkel Canada Corporation, the following disclaimer is applicable:

The data contained herein are furnished for information only and are believed to be reliable. We cannot assume responsibility for the results obtained by others over whose methods we have no control. It is the user's responsibility to determine suitability for the user's purpose of any production methods mentioned herein and to adopt such precautions as may be advisable for the protection of property and of persons against any hazards that may be involved in the handling and use thereof. In light of the foregoing, Henkel Corporation specifically disclaims all warranties expressed or implied, including warranties of merchantability or fitness for a particular purpose, arising from sale or use of Henkel Corporation's products. Henkel Corporation specifically disclaims any liability for consequential or incidental damages of any kind, including lost profits. The discussion herein of various processes or compositions is not to be interpreted as representation that they are free from domination of patents that may cover such processes or compositions. We recommend that each prospective user test his proposed application before repetitive use, using this data as a guide. This product may be covered by one or more United States or foreign patents or patent applications.

Trademark usage

Except as otherwise noted, all trademarks in this document are trademarks of Henkel Corporation in the U.S. and elsewhere. [®] denotes a trademark registered in the U.S. Patent and Trademark Office.

Reference 0.4